# LICENCE APPLICATION FORM – MUTUAL RECOGNITION



# **COMPLETING THIS FORM**

- 1. This is an interactive PDF that you may complete in your web browser. Save this PDF form to your personal records and print a hard copy to submit by post or in person.
- 2. If you choose to fill out with a pen, use BLACK pen only print clearly in BLOCK LETTERS - DO NOT use correction fluid. Cross out mistakes and initial any amendments.

Mutual Recognition is a process whereby an individual who holds a licence in one state, territory or New Zealand is entitled to be licensed in another state, territory or New Zealand to perform the same work.

## **Eligibility and Licensing requirements**

Review the eligibility and licensing requirements for Mutual Recognition for your state or New Zealand found on the QBCC website at gbcc.build/mutual-rec.

Be aware that special rules apply:

- QBCC may only issue a licence that is equivalent to the licence you already hold.
- If your interstate or New Zealand licence is subject to a condition or restriction, QBCC must impose the same condition on your Queensland licence.
- QBCC may impose a condition or restriction on your Queensland licence based on their assessment of your application.
- Where there is no QBCC licence equivalent to your interstate or New Zealand licence, the QBCC will not be able to issue you a licence.

If you have any questions regarding requirements for Mutual Recognition or your application, please contact your local QBCC office or visit <u>gbcc.build/contact-us</u> for more information.

# PLEASE PROVIDE THE FOLLOWING

# SUBMITTING YOUR FORM



In person: At any QBCC Customer Service Centre

Post: GPO Box 5099, Brisbane Qld 4001

For security purposes, do NOT send QBCC forms that include payment details by email.

## Who can apply?

Applicants from Australian Capital Territory, New South Wales, Northern Territory, South Australia, Tasmania, Victoria, Western Australia and New Zealand can apply.

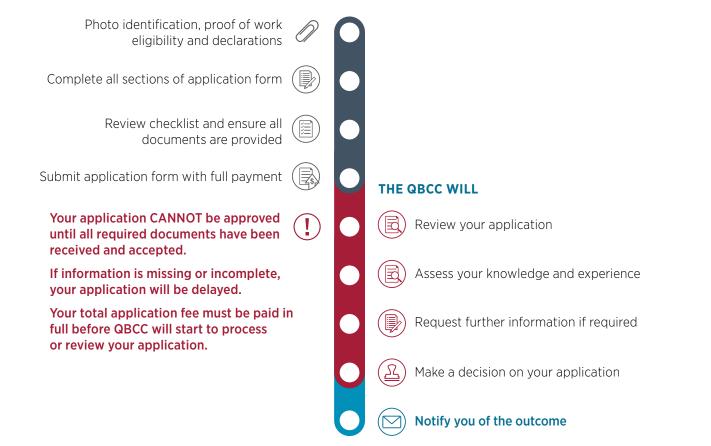
## **Company licensing**

If you intend to trade through a company in Queensland, the company must also hold a QBCC licence. To obtain a Queensland company licence, the company must have a nominee that holds a QBCC contractor or nominee supervisor licence type in the same licence classes as the company. If you intend to be the nominee for your company, submit a QBCC company application at the same time you lodge your individual Mutual Recognition application.

## Keep your interstate or New Zealand licence active

Make sure that your current interstate or New Zealand licence remains active until after your Mutual Recognition application has been approved.

If your interstate or New Zealand licence is cancelled or suspended prior to being approved for a Queensland licence, you will not be entitled to a Queensland licence under Mutual Recognition.





# CHECKLIST

#### Review and complete this checklist before submitting your application.

It will help ensure you have provided all the required information.

Your application CANNOT be approved until all required documents have been received and accepted. If information is missing or incomplete, your application will be delayed. Do not send original documents as they will not be returned. Copies should be provided instead.

Place a tick  $\checkmark$  in each box as you complete the item.

### SECTION 1 - PERSONAL DETAILS - page 3

The contact details you provide on this form will be used to communicate with you.

Providing incorrect personal information may affect our ability to contact you and could delay your application.

I have provided all my **personal details** (including my full name, phone contact number and email address).

I have provided all **address details** (including my postal, business and home addresses).

#### Only for current or previous QBCC licence holders

I have provided my QBCC licence number.

### **SECTION 2 - WORK ELIGIBILITY AND PROOF OF IDENTITY** - page 4

**PLEASE NOTE:** If you are not an Australian citizen or permanent resident, or do not have a current visa allowing you to work in Australia, you are not able to apply for a licence.

I have provided a certified copy of my current and valid photo identification.

#### Only if you are working in Australia under a current visa

I have provided a copy of my **current passport or ImmiCard**, clearly showing the **document number** and any relevant conditions that apply.

I have provided a copy of my **current visa** and any other **work eligibility documentation** entitling me to work in Australia.

#### Only if you have ever changed your legal name

I have provided a copy of any available official proof of name change documents.

## SECTION 3 - CERTIFIED PASSPORT-SIZE PHOTOS - page 5

I have provided **two (2) colour passport-size photos, less than 6 months old, signed and dated** on the back by a qualified witness.

Using a paperclip, I have **attached the signed and dated photos** to this form in the box indicated.

The qualified witness has ticked the box to indicate their witness category and has signed and dated the declaration.

### **SECTION 4 - CURRENT INTERSTATE / NZ LICENCES** - page 6

**PLEASE NOTE:** If copies of any current interstate/NZ licences are not provided, the processing of your application will be delayed until they are received.

I have provided details of all my current interstate/NZ licences.

I have attached a copy of all my current interstate/NZ licences.

### Only if you are applying for an occupational licence

I have provided a copy of all my relevant occupational licences.

#### SECTION 5 - ENTITLEMENT TO REGISTRATION / LICENCE - page 7

If you have any questions or require further clarification on any of the information in this section, please contact QBCC to discuss.

I have **answered all the questions** in this section with either a YES or NO.

#### SECTION 6 - LICENCE CLASSES - page 7

I have listed the licence classes that I wish to apply for.

I have provided details of any **special conditions** on my current interstate/NZ licences.

### SECTION 7 - BUSINESS STRUCTURE - page 8

#### Only if you have a registered business name

I have provided a copy of a **Current Business Name Extract** from the Australian Securities and Investment Commission (ASIC).

#### Only if you have a partnership

I have provided a **signed copy of QBCC's Partner Declaration form** that has been completed and signed by my business partner.

I have provided a copy of the partnership agreement or have included a copy of QBCC's Statutory Declaration for Partnership Agreement.

### **SECTION 8 – FINANCIAL CATEGORY** – page 8

I have ticked the **relevant maximum revenue category** based on my financial information.

### **SECTION 9 - STATUTORY DECLARATION** - page 9

I have read and signed the Statutory Declaration, and an authorised witness has also signed the Statutory Declaration, not more than 30 days before QBCC will receive the application.

#### SECTION 10 - PAYMENT OF FEES - page 10

I have reviewed the **application fees schedule** and identified the **total amount payable**, including the fee for an optional certificate (if applicable).

I have filled out my **credit card details in full**, including the total amount payable section.

I am aware that if my application is not successful, **the** application fee is non-refundable.



# 1. PERSONAL DETAILS - PAGE 1 OF 2

## **PRIVACY NOTICE - PLEASE READ**

The QBCC is collecting information on this form to determine whether you are entitled to a licence. This is authorised by the *Queensland Building and Construction Commission Act 1991* (QBCC Act). Your personal information will be used to maintain your licence and may be shared with other interstate or New Zealand licensing bodies as required by law, as listed in the QBCC Privacy Policy. If you are granted a licence, some of this information will be included in the QBCC licensee register on the QBCC's website and the <u>data.qld.gov.au</u> open data website.

Your photograph is collected for inclusion on your licence card. You may receive information from us for educational purposes in accordance with the QBCC Act. We may use your email address to contact you about improving the delivery and effectiveness of our services, including activities such as customer research and engagement. You will be able to opt-out of receiving this information. All information held by the QBCC may be subject to application for access under the Right to Information and Privacy legislation or as authorised or required by law. For further information visit the Privacy Policy on the QBCC website at <u>gbcc.build/privacy-info</u>.

Title	Mr	Mrs	Miss	Ms	Other					
Family name										
Given names										
Date of birth	D D	M M	Y Y Y Y		BN (if held)					
LICENCE DETAILS										
I have never he										
l currently hold	d or have previ	ously held a Ql	BCC licence and ı	my licence	e number is					
PHONE AND EMAIL	Applicants are	e required to c	omplete all phon	e number	r and email d	etail fields				
Business phone			ł	Home pho	one					
Mobile phone				En	nail					
ADDRESS										
BUSINESS ADDRESS	<ul> <li>Your busine</li> <li>PO Box or p</li> <li>Business ac</li> <li>If your busine</li> </ul>	ss address mu oost office add dresses for lice ness address is	complete all busi ast be a physical resses are not ac ensees are listed a also your home itor or accounta	address. ceptable on the pi address,	ublic QBCC l					
Business address					_					
Suburb					State			Postcode		
HOME AND POSTAL ADDRESSES	Your home ac	dress will be lis	complete all hom sted on the public or provide an un	: QBCC lic	ensee registe		the busine	SS		
Home address					_			,	 	
Suburb					State			Postcode		
Postal address										
Suburb					State			Postcode		
DFFICE CRN JSE DNLY Receipt no.			Receipt amou Received				Reference r	10.		



# 2. WORK ELIGIBILITY AND PROOF OF IDENTITY

 $\bigcirc$ 

**STOP** - If you are not a Australian Citizen or permanent resident, or do not have a current visa entitling you to work in Australia, you may not able to apply for a licence. More information can be found on the QBCC website at <u>gbcc.build/overseas-applicants</u>.

#### WORK ELIGIBILITY

Which one applies to you?

I am an Australian citizen or a permanent resident.

#### OR

I hold a current visa under the Migration Act 1958 entitling me to work in Australia.

#### OR

I am not an Australian citizen or permanent resident, nor do I hold a current visa under the *Migration Act 1958* entitling me to work in Australia.

#### VISA HOLDERS ONLY - Attach relevant documents

I have provided a copy of my current passport or ImmiCard, clearly showing the document number.

I have provided a copy of my **current visa** and **any other work eligibility documentation** entitling me to work in Australia, clearly showing the document number and any relevant conditions.

## **PROOF OF IDENTITY - ALL APPLICANTS**

All applicants are required to supply a **valid and current certified copy** of their identification.

I have provided a **valid and current certified copy** of my photo identification (e.g. driver's licence, passport, other government issued photo ID card).

Applicants providing an Australian driver's licence or photo identification card: please include valid and current certified copies of the front and back of the card.

A certified copy is a copy that has been verified as being a true copy of the original document by any one of the following:

- Justice of the Peace
- Commissioner for Declarations
- Lawyer
- Conveyancer
- Notary Public.

Alternatively, if you are applying in person, you can bring your original documents with you when you lodge a form at a QBCC service centre. Our staff can view, copy and verify them for you. For more information, visit <u>gbcc.build/certified-copy</u>.

Place and country of birth (e.g. Brisbane, Australia)

#### LEGAL NAME CHANGE

Have you been known by any other 'legal' names? Yes No

**Ticked YES?** You must provide full details of all previous names you have been known by, including any relevant documentation (copy of proof of name change, marriage certificate etc.).

36mm

32mm

FRONT OF THE PHOTOS

IMAGE WIDTH: 35-40mm



QUEENSLAND BUILDING AND CONSTRUCTION COMMISSION

# **3. CERTIFIED PASSPORT-SIZE PHOTOS**

Does the QBCC have a passport-size photo of you that was taken within the last 10 years that you consent to reuse for this application?

YES - You are not required to complete this section. Go to next section.

NO or UNSURE? Please complete all sections on this page.

- You must provide two (2) identical, certified passport-size photos of yourself that are less than 6 months old with this application and have a qualified witness complete the declaration below.
- The photos must be certified by a gualified witness a Lawyer, Justice of the Peace, Notary Public, Commissioner for Declarations or a QBCC staff member.
- The photos need to be suitable for inclusion in a QBCC licence.
- This is a requirement for all applicants regardless of how you prove your identity.
- Your photos will be valid for 10 years once they have been received by the QBCC.

## **CERTIFYING YOUR PASSPORT-SIZE PHOTOS**

• Go to a recognised passport-size photo provider (such as Australia Post, a professional photographer or a store with printing facilities) and have two (2) passport-size photos taken. You may also use passport-size photos that you already have.

45-50mm

HEIGHT:

MAGE

- Your passport-size photos must be high resolution, in colour, meet our photo requirements and be less than 6 months old.
- Take this form and your two (2) passport-size photos to a qualified witness and ask them to certify that the photos are a true likeness of you, the applicant. The qualified witness must:
  - write the words "This is a true likeness of [insert applicant's full name]" and sign the back of both of the passport-size photos (see example above) AND
  - complete and sign the qualified witness declaration below.
- Using a paper clip, attach the signed photos to this application form in the space provided above. DO NOT STAPLE PHOTOS TO THIS FORM.

# **QUALIFIED WITNESS DECLARATION**

I, [ insert full name of qualified witness ]

certify the passport-size photos attached to this form are a true likeness of [ insert full name of applicant ].

```
I am a:
```

Justice of the Peace

Notary Public

QBCC staff member

Date

Commissioner for Declarations

Witness signature

Lawyer


This form must be signed by hand. Digital signatures are not accepted.

More information about photo requirements and certifying your passport-size photos can be found on the QBCC website at <a href="mailto:gbcc.build/passport-size-photos">gbcc.build/passport-size-photos</a>.

PHOTO EXAMPLES PLEASE NOTE: The following examples regarding subjects and imagery will not be accepted.



No glasses.



Head/chin must be up and directly looking into the camera.



Face and background must be shadow free.



No side profiles. Image should be taken front on.



No hats or objects obstructing a clear view of the face.



Head coverings must not obscure eves or edges of the face.



Do not overexpose the image. Features must be clear and distinguishable at a glance.

ATTACH TWO (2) PHOTOS HERE WITH A PAPER CLIP

**BACK OF THE PHOTOS** 

This is a true

likeness of

JOHN PETER CITIZEN

(full name of applicant)

J Smith

Signature of

qualified witness

QUALIFIED WITNESS MUST

CERTIFY THE PHOTOS

# 4. CURRENT INTERSTATE AND NEW ZEALAND LICENCES

#### Keep your interstate or New Zealand licences active

Your current interstate or New Zealand licences must remain **active** in order for you to be approved. If your current interstate or New Zealand licences are cancelled or suspended prior to approval of a Queensland licence, you will not be entitled to a Queensland licence under Mutual Recognition.

#### Please provide details of all your current interstate and New Zealand licences.

STATE OR T		ICENCE HEI	D - Licence 1											
NSW	ACT	VIC	TAS	SA	WA	NT	NZ							
							D	D	M	М	Y	Y	Y	Υ
Licence num	ber					Expiry date	2		/		/			
STATE OR T		ICENCE HEI	<b>_D</b> - Licence 2	2										
NSW	ACT	VIC	TAS	SA	WA	NT	NZ							
							D	D	М	М	Y	Y	Y	Y
Licence num	ber					Expiry date	j		/		/			
STATE OR T		ICENCE HEI	<b>_D</b> - Licence 3	7										
NSW	ACT	VIC	TAS	SA	WA	NT	NZ							
							D	D	М	М	Y	Y	Y	Y
Licence num	ber					Expiry date	2		/		/			
STATE OR T	ERRITORY	ICENCE HEI	D - Licence 4	1										
NSW	ACT	VIC	TAS	SA	WA	NT	NZ							
							D	D	М	М	Y	Y	Y	Y
Licence num	ber					Expiry date	è		/		/			

Need to provide details for more licences? Attach a document providing these details for each additional licence to this application.

#### A copy of all interstate and New Zealand licences that you currently hold must be provided.

I have attached a copy of all my current interstate and New Zealand licences.

### **OCCUPATIONAL LICENCES**

Applying for an **occupational licence** in one of the following classes?

- Plumbing and/or Drainage
- Any Fire protection licence

Gasfitting

- Any Mechanical Services licence
- Termite Management—Chemical

Please provide a copy of all relevant Queensland occupational licences. If you do not hold the relevant occupational class you can apply for this at the same time as submitting your mutual recognition form.

I have attached a copy of all my current Queensland occupational licences (if applicable).



# **5. ENTITLEMENT TO REGISTRATION / LICENCE**

You must answer ALL questions in the following section. The QBCC regularly cross-checks the information you provide here with external agencies.

## The following questions apply to your current or previously held interstate licences:

Are you currently licensed and registered for the occupation in the state, territory or in New Zealand as per the licence details provided above in section 4?	Yes	No
Are you currently subject to any disciplinary proceedings or investigations in any state, territory or New Zealand, including any preliminary investigations, related to the occupations you are applying for?	Yes	No
Has your licence/registration ever been cancelled or suspended in any state, territory or New Zealand as a result of criminal, civil or disciplinary action?	Yes	No
Are you personally prohibited from working in this occupation in any state, territory or New Zealand as a result of criminal, civil or disciplinary proceedings?	Yes	No
Are you subject to any conditions for working in that occupation as a result of criminal, civil or disciplinary proceedings in any state, territory or New Zealand?	Yes	No

If you answer YES to any of the above questions, you will need to provide details and any relevant documentation.

# **6. LICENCE TYPE AND CLASSES**

List the classes of licence you are applying for (e.g. bricklaying, carpentry, painting, etc.).

Specify any special conditions which exist on your interstate or New Zealand licences.



# 7. BUSINESS STRUCTURE

You must provide accurate information about your current business structure. More information about the application requirements relevant to your business can be found on the QBCC website at <u>gbcc.build/business-structure</u>.

#### COMPANY

Do you intend to carry out business through a company? Yes No

**TICKED YES?** The company must hold a QBCC company licence. If it does not already have one, you should complete a separate QBCC Company application form. More information about the licensing requirements for companies can be found on the QBCC website at <u>abcc.build/company-partner-trust</u>.

What is the Australian Company Number (ACN) and name of the company?

ACN

Company name

### **REGISTERED BUSINESS NAME**

No

Do you have a registered business name (e.g. John Smith trading as Smith Builders)?

Yes

**TICKED YES? You must provide a copy of the Current Business Name Extract** from the Australian Securities and Investment Commission (ASIC).

#### PARTNERSHIPS

Do you intend to carry out business in partnership with an individual or company?

Yes No

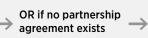


1. A signed copy of the QBCC's **Partner Declaration form** - this form is to be **completed and signed by your business partner** and includes questions about their legal eligibility and suitability to be the business partner of a QBCC licence applicant

#### AND EITHER

2a. A copy of the partnership agreement that states:

- The names of the parties involved
- The terms of the business partnership



2b. If you do not have a partnership agreement, a copy of QBCC's Statutory Declaration for Partnership Agreement, found on page 3 of the Partner Declaration form.

More information about the licensing requirements for partnerships, and the link to the **Partner Declaration form**, can be found on the QBCC website at <u>abcc.build/company-partner-trust</u>.

More information about minimum financial requirements can be found on the QBCC website at <u>gbcc.build/what-mfrs</u>.

## TRUST

Are you a trustee of a trust?

Yes No

More information about the licensing requirements for trusts can be found on the QBCC website at <u>gbcc.build/company-partner-trust</u>.

**TICKED YES?** In some instances, QBCC may need you to supply an **MFR Report and signed financial statements** to demonstrate that you meet the minimum financial requirements. QBCC will contact you directly and inform you if this situation applies to you. More information about MFR reports can be found on the QBCC website at <u>gbcc.build/mfr-report-dec</u>.

# 8. FINANCIAL CATEGORY

Choose the financial category from the options below based on your expected maximum revenue. Category requirements are explained at <u>gbcc.build/maximum-revenue</u>.

Tick one of the following options (based on your estimated maximum revenue):

My Estimated Maximum Revenue WILL NOT exceed \$200,000 for the reporting year.

My Estimated Maximum Revenue WILL NOT exceed \$800,000 for the reporting year.

My Estimated Maximum Revenue WILL NOT exceed \$12,000,000 for the reporting year.

My Estimated Maximum Revenue WILL exceed \$12,000,000 for the reporting year.



QUEENSLAND BUILDING AND CONSTRUCTION COMMISSION

# LICENCE APPLICATION FORM - MUTUAL RECOGNITION

	Providing false or ce and/or review					nce applica	ation b	eing r	efused	l, or m	nay lea	d to p	rosec	ution
9. STATUTORY	DECLARATIO	DN												
A Statutory	<b>Declaration</b> mus	st be witness	ed by one of	f the followi	ng:									
<ul> <li>Justice of</li> </ul>	the Peace	• Co	mmissioner f	or	• Co	onveyancer								
• Lawyer		De	clarations		• N	otary Public	C							
STATUTORY DEC	LARATION - OA	THS ACT 18	67											
APPLICANT DECL	ARATION													
I declare:														
• that the stateme		this applicati	on are true ai	nd correct a	and I make t	his stateme	ent con	scient	iously l	oy virt	ue of th	ne		
<ul><li>provision of the</li><li>I give consent fo</li></ul>		nguirios and	the exchange	o of informa	tion about	my intercta	to licor		with oth	oor Sta	ato auti	ocritio	c	
<ul> <li>I have read the P</li> </ul>	-		the exchange		ition about	iny intersta	te iicei	ICE/S V			ale duli	Iontie	5	
				vin a that I h		d agrad ta	the etc		ata alaa					
i understand ti	hat by signing this	is ionn belov	v, i am deciar	nng that i n	ave read an	la agree to	the sta	atemei	nis add	ove.				
Name of the applic	ant													
Applicant's							D	D	М	M	Y	Y	Y	Y
signature						Date			/		/			
	is forme must be		ad Digital ai	anaturaa ar	a not occor	tod								
11	nis form must be s	signed by ha	ina. Digitai si	ignatures ar	e not accep	ilea.								
Name of town, city	or suburb where	e declaration	signed											
Name of authorised	d witness and type	e of witness	(Justice of th	ie Peace, Co	mmissioner	for Declara	ations e	etc.)						
Authorised							D	D	М	М	Y	Y	Y	Y
Witness's						Date			/		/			
Signature														
Th	nis form must be s	signed by ha	ind. Digital si	ignatures ar	e not accep	oted.								
	e you sign your ap						+	o lo se l'	otice		مامات	d		
<ul> <li>If more than</li> </ul>	a <b>30 days pass</b> be	etween wher	i you sign thi	is form and	when QBCC	_ receives i	ı, your	applic	ation \	90 III W	delaye	u.		



We accept

# **10. PAYMENT OF FEES**

#### FEES

Refer to the **application fee schedule** on the next page for applicable fees. Fees are based on:

- the financial category and maximum revenue you selected
- the type of licence you are applying for
- whether you are a current licence holder or a new applicant.
- New applicants pay an application fee and their first year's licence fees.

The application fee component is non-refundable if your licence application is unsuccessful.

## LICENCE CARD AND CERTIFICATE

You will be issued with a **QBCC licence card** for no additional cost. You have the option to purchase a QBCC licence certificate as a printed hard copy.

OPTIONAL - Do you require a QBCC licence certificate? Additional fee of \$32.91 Yes No

Your licence card and certificate (if purchased) will be posted to you once the licence is approved. They will arrive separately to the approval letter.

# PAYMENT

 $\searrow$  Your application fee must be **paid in full** before QBCC will start to process or review your application.

Pay in person – visit a QBCC Customer Service Centre and use either bank keycard, Mastercard or Visa card to make a payment at the front counter.

Pay by mail - if you are posting your application to us, you must complete the credit card details section below.

### NOTE: QBCC does not accept payment by cash or cheque.

### PAYMENT OPTIONS

I will pay by card in person at the Customer Service Centre.

OR

I will pay by credit card by filling out the card details below and sending this form by post.

Name of cardholder

										М	М		Y	Y	
Credit card number									Expiry			/			

Total Amount \$

# **RETURN YOUR COMPLETED FORM AND ALL DOCUMENTS**

Submit your application either in person or via post.

In person: A full list of QBCC service centres can be found on the QBCC website at <u>abcc.build/contact-us</u>

Post: GPO Box 5099, Brisbane Qld 4001

For security purposes, do NOT send QBCC forms that include payment details by email.

# INDIVIDUAL APPLICATION FEES SCHEDULE

## Effective 1 July 2024 - 30 June 2025

#### Which fee do I pay?

The application fee you pay will depend on whether you hold a current licence with the QBCC or not, the type of application and the maximum revenue selected (for contractor applicants only).

## APPLYING FOR A NOMINEE SUPERVISOR OR SITE SUPERVISOR LICENCE

Applicant scenario	Application Fee	Licence fee for first 12 months	Total Application Fee
New applicant	\$234.58*	\$234.58	\$469.16
<b>Current nominee supervisor</b> adding a licence class to existing nominee supervisor licence	\$234.58*	N/A	\$234.58

\* If your application is unsuccessful, this application fee is non-refundable.

# **APPLYING FOR A BUILDER CONTRACTOR LICENCE**

Applicant scenario	Financial Category	Application Fee	Licence fee for first 12 months	Total Application Fee
New applicant	SC1 – Maximum revenue of up to \$200,000	\$410.54*	\$313.50	\$724.04
	SC2 – Maximum revenue of \$200,001 to \$800,000	\$469.16*	\$392.20	\$861.36
	Category 1-2 – Maximum revenue between \$800,001 and up to \$12M	\$634.99*	\$469.16	\$1104.15
	Category 3-7 – Maximum revenue of more than \$12M	\$881.44*	\$705.75	\$1587.19
Current contractor adding	SC1 – Maximum revenue of up to \$200,000	\$410.54*	N/A	\$410.54
a licence class to existing contractor licence and with the same Maximum Revenue	SC2 – Maximum revenue of up to \$200,001 to \$800,000	\$469.16*	N/A	\$469.16
A change in Maximum Revenue might mean an	Category 1-2 – Maximum revenue between \$800,001 and up to \$12M	\$634.99*	N/A	\$634.99
adjustment to your licence fees. QBCC will contact you with these details when assessing your application	Category 3-7 – Maximum revenue of more than \$12M	\$881.44*	N/A	\$881.44

) \* If your application is unsuccessful, this application fee is non-refundable.

# CERTIFICATE

Printed hard copy \$32.91

Licence fees and charges increase on 1 July each year due to indexation in line with legislative requirements. You can contact us to find out details about specific fees, charges or prices.

These are the applicable fees under the *Queensland Building and Construction Commission Act 1991* ("the Act"). Renewals will be sent to you prior to your renewal due date (one year from the date your licence was originally issued). The QBCC's licence and application fees are exempt from GST. You will not be issued with a tax invoice.